

Asian Journal of Research in Crop Science

Volume 9, Issue 1, Page 22-36, 2024; Article no.AJRCS.111409 ISSN: 2581-7167

# Effect of Incubation of Biochars Amendment on the Chemical Properties of Acidic Soil

## Victoria Chioma Ayozie-Samuel <sup>a\*</sup>

<sup>a</sup> Department of Soil science and Environment, Faculty of Agriculture and Veterinary Medicine, Imo State University, Owerri, Nigeria.

Author's contribution

The sole author designed, analysed, interpreted and prepared the manuscript.

Article Information

DOI: 10.9734/AJRCS/2024/v9i1243

**Open Peer Review History:** 

This journal follows the Advanced Open Peer Review policy. Identity of the Reviewers, Editor(s) and additional Reviewers, peer review comments, different versions of the manuscript, comments of the editors, etc are available here: https://www.sdiarticle5.com/review-history/111409

**Original Research Article** 

Received: 24/10/2023 Accepted: 30/12/2023 Published: 13/01/2024

## ABSTRACT

Biochar is considered as universal conditioner to improve soil quality, but its effect on different soil types and rates on soil properties, bacterial community and plant growth are still unclear, particularly in the typical acid soil in southeastern Nigeria. This study was done to know the changes in soil chemical composition which could be caused by dissolution and release of nutrients from biochar in an incubation experiment. The study was conducted during rainy season in 2022 in Sobioma Agro Farms LTD using loamy sand with acidic pH (5.7). The soil were collected from the same farm. Soil was filled in separate plastic bucket with lid (2kg capacity) and treatments imposed as per the treatment details; T1: Corn Cob charred for 60 minutes @ 20 t ha<sup>-1</sup> T2: Rice husk charred for 60 minutes @ 20 t ha<sup>-1</sup> and T3: Poultry manure charred for 60 minutes @ 20 t ha<sup>-1</sup>. The treatments were replicated thrice, then repeated for different days of incubation (15,30 and 45days respectively). The experiment was laid out in a completely randomized design (CRD). In this study, the biochar carbon content and Total N ranges from 95.9 to 181.4 gkg&quot; 1 and 5.2 to 8.9 gkg&#39; 1 respectively with the highest values on rice husk biochar (Table 3). Poultry manure showed highest significant (P 0.05) effect in Cu (1.61 mgkg-1), Mn (5.26 mgkg-1) and Fe (6.54

<sup>\*</sup>Corresponding author: E-mail: havilahvicky@gmail.com;

mgkg 1) compared to rice husk biochar and corn cob biochar (Table 4). The Cations Exchange Capacity (CEC) and base saturation (BS) increased after amendment of the acidic soil with PMB (5.51 cmolkg' 1 and 85.4% respectively).

The results revealed that, application of different biochar increased the pH and other soil chemical properties evaluated with slight increase only in exchangeable k and Na and a decrease in exchange acidity (A I and H) of soil. During the incubation experiment changes were noticed, some nutrient element showed a continuous increase with incubation time (exchangeable AI and H in Corn cob and poultry manure biochar respectively) while some reached its maximum at the mid incubation time (CEC, BS, TN, Av.P and OM in poultry manure biochar). In some cases a decline was observed up to the mid incubation period after which an increase was observed (Exchangeable Ca and Mg in corn cob biorchar and Exchangeable k and Na in Rice husk buiochar). This work stresses the importance of biochar to soil quality improvement.

Keywords: Incubation; biochars; soil; acidic soil; soil properties; rice husk; poultry and pig manure; fertilizer etc.

## 1. INTRODUCTION

"A fertilizer is any material of natural or synthetic origin that is applied to soil or to plant tissues to supply plant nutrients. Fertilizers may be distinct from liming materials or other non-nutrient soil amendments. Many sources of fertilizer exist, both natural and industrially produced" (Scherer et al, 2009). Fertilizers are used by the farmers daily to increase the crop yield. The fertilizers contain the essential nutrients required by the plants, including nitrogen, potassium, and phosphorus, Some fertilizers also contain certain "micronutrients" such as zinc and other metals, that are necessary for plant growth [16-20]. Just as humans need essential minerals and nutrients for strong, healthy growth, so do the crops. The role of fertilizers in food production and nutrient provision for crops is usually underestimated. Fertilizers are food for plants, When crops are harvested, important nutrients are removed from the soil, because they follow the crop and end up at the dinner table. If the soil is not replenished with nutrients through fertilizing, crop yields will deteriorate over time, Without fertilizers, nature struggles to replenish the nutrients in the soil [21-26]. The three most common mineral fertilizers are those based on nitrogen, phosphorus and potassium. Often, the plants have few possibilities to avoid nutrient deficiencies without the help of fertilizers, Take nitrogen for example, Since plants are not capable of absorbing it from the air directly, the soil is their only means of acquiring this important nutrient. If the soil is low on nitrogen, fertilizers are needed to boost nutritional levels [42-44]. Large concentrations of potassium sources occur deep below the soil surface (often around one kilometer) and are

far beyond the reach of plant roots, mining of potassium brings this naturally occurring nutrient to the soil surface and within the grasp of plant roots. Phosphorus exists in certain rocks, but for plants to access this nutrient, it needs to be water soluble. The correct use of phosphorus fertilizers helps plants absorb it through the soil and ensures a high production and rapid growth [27-31]. There are two types of fertilizer, which are, organic and inorganic fertilizer. Organic and inorganic fertilizers deliver these nutrients in different ways. Organic fertilizers are natural, in that the nutrients they possess are strictly comprised of plant or animal based materials. Inorganic fertilizer is synthetic, comprised of minerals and synthetic chemicals. Most of the minerals in inorganic fertilizer are mined from the earth, and balanced inorganic fertilizers are high in all macronutrients three and can contain ammonium sulfate, magnesium sulfate, and potassium chloride. Inorganic fertilizers are widely used to meet the demand rising from increasing population, despite its benefits in agriculture it has huge negative side effects as Inorganic fertilizers tend to lower soil pH, making it more acidic which is unfavorable for plant growth [32-36]. In addition to altering soil pH levels, inorganic fertilizers do not contribute to enhancing soil structure, the use of inorganic fertilizer also has direct impacts on the local environment where it is used. Only approximately half of the inorganic nitrogen fertilizer is utilized by plants in the area where it is applied [37-41]. Some of the other 50 percent released into the atmosphere is after microorganisms in the soil convert it to nitrous oxide, a gas that contributes to global warming. Inorganic (Maureen Malone 2021). Organic fertilizers has proven so difficult for farmers to get due to its expensive cost and it's harmful effects to the environment, but Biochar can be introduced to cub these effects as it has proven more suitable for plant growth and environment friendliness. Organic fertilizers despite boasting of it's role in soil fertility improvement cannot meet with the requirement for the increasing population [45-52]. Hence, there's need for a possible alternative. Biochar can be an alternative to these problems as it serves as a soil ameliorant for both carbon sequestration and soil health benefits. "Biochar is a charcoal-like substance that's made by burning organic material from agricultural and forestry wastes (also called biomass) in a controlled process called pyrolysis" (Stefanie Spears 2018).

"Apart from , serving as a soil ameliorant for both carbon sequestration and soil health benefits, farmers can also produce biochar from the comfort of their homes without bothering about costs and difficulty in production. Biochar may increase the soil fertility of acidic soil, increase agricultural productivity and provide protection against soil borne diseases and some foliar" (slash and Char, 2014). "Biochar has also been shown to reduce the leaching of bacteria through sandy soils depending on application rate, feedstock, pyrolysis temperature. Biochar also improves the soil moisture content, soil texture and surface properties of the bacteria" [1]. "Biomass burning and natural decomposition releases large amounts of carbon dioxide and methane to the Earth's atmosphere. The biochar production process also releases CO2 (up to 50% of the biomass), however, the remaining carbon content becomes indefinitely stable" (Woolf, et al., 2010). Biochar can sequester carbon in the soil for hundreds to thousands of years, like coal (Lehmann 2007b), this technique is advocated by scientists including James Hansen (Hamilton, Tyler 2009) and James Lovelock (Vince 2009). "Biochar carbon remains in the ground for centuries, slowing the growth in atmospheric. greenhouse gas levels. Simultaneously, its presence in the earth can improve water quality, increase soil fertility, raise agricultural productivity, and reduce pressure on old-growth forests" [2]. "For plants that require high potash and elevated pH, biochar can improve yield" (Tenic et al, 2020). "Biochar can improve water quality, reduce soil emissions of greenhouse gases, reduce nutrient leaching, reduce soil acidity, and reduce irrigation and fertilizer requirements" (Day et al, 2005).

"Biochar reduces the need for nitrogen fertilizers, thereby reducing cost and emissions

from fertilizer production and transport" (Gaunt and Lehmann 2008). "At 10% levels biochar reduced contaminant levels in plants by up to 80%, while reducing chlordane and DDX content in the plants by 68 and 79%, respectively" (Elmer, et al., 2009). "However, because of its high adsorption capacity, biochar may reduce pesticide efficacy" [3].

The objective of the study is to observe the changes in some selected soil properties after amendment with plant-based biochar (Rice husk biochar and corn cob biochar) in a laboratory incubation condition.

## 2. MATERIALS AND METHODS

This study was a pot experiment conducted in Sobioma Agro Farms, owerri, Imo state is in the South eastern rainforest zone of Nigeria and lies between latitude 56 and longitude 6°7-8E. The area experiences bimodal pattern of rainfall, (April-July) and (September – November) with short spell in August normally called "August break". The mean annual maximum rainfall is 2238mm and maximum of 63-80%. The major soil class is ultisols.

The soil for incubation was gotten from a cassava farm in Sobioma Agro Farms in Ulakwo , Owerri North, Imo State.

Biochar used in this work was obtained from two agricultural waste residue (rice husk and corn cob)and poultry manure. All the materials was air dried and grinded. Then a 500g of each samples was inserted into biochar machine designed by me. Prior to the insertion of the materials that was charred, the machine was heated for 10 minutes. Each of the materials was pyrolyzed at (1hr) respectively . Prior to application in the soil, the produced biochar was analyzed for its chemical composition The chemical composition that was determined includes ; pH , EC, Ash content, available P, available Si, total nitrogen, total calcium, total magnesium, total potassium and total sodium.

A bulk soil samples from a depth of 0-15cm was calculated from Sobioma Agro Farms. The soil was air-dried for 3 days, crushed and sieved with 2mm sieve to remove the plant roots, debris and stones. The poultry manure and pig dung was collected from battery cage poultry and pig farm respectively. The manure was dried for 3 days, crushed, sieved and charred. 2kg air dried soil was weighed into a plastic container. The charred animal manure was thoroughly mixed with the soil at 10t/ha. The soil samples were incubated at room temperature ( $30^{\circ}$ C). The moisture of the soil was kept at field capacity with distilled water prior to incubation. Soil samples was collected periodically at 15,30 and 45days of incubation. Soil samples was collected by destructive method. A total of 48 plastic containers was used during the whole incubation period (4×4×3). The plastic container was arranged in completely randomized way.

The arrangement of the total treatment will be described in the table.

At each sample date, soil samples was collected through destructive sampling techniques where the whole soil mass was taken, homogenized and small portion taken. After collection, the soil samples was air-dried and sieved by passing through a 2mm sieve. These samples was analyzed for some selected soil properties. Particles size was determined using hydrometer method.

Soil data was subjected to analysis of variance (ANOVA) and Duncan New multiple range test at 5% probability level was used to compare the mean.

## 3. RESULTS AND DISCUSSION

The initial status of soil physico- chemical properties were shown in Table 1. The value of soil texture were found to be sand (812.0gkg-'), silt (64-Ogkg-1) and clay (124.0gkg-') due to this result indicated the soil texture categorized under loamy sand. In this finding, the value of the initial soil pH was categorized under slightly acidic (pH 5.7). Similarly from the Table 2 the value of Exchangeable acidity and acid cations (AL<sup>+3</sup>and H<sup>+</sup>), total nitrogen, available phosphors and CEC were categorized under low. The other properties of soil status of exchangeable bases and organic carbon ranges from medium to high as shown in Table 2.

#### 3.1 The chemical composition of the biochars used in the experiment

The biochar used in this experiment showed high pH in corn cob and poultry manure produced biochar except the rice husk biochar with pH 5.9. Higher total phosphorus were found on the animal based biochar (PMB) compare to biochar from plant source (Corn cob and rice husk

biochar). In this study, the biochar carbon content and Total N ranges from 95.9 to 181.4 gkg"<sup>1</sup> and 5.2 to 8.9 gkg'<sup>1</sup> respectively with the highest values on rice husk biochar (Table 3). The total bases were highest in poultry manure biochar which is of animal source. This is an indication that the relevant chemical components were concentrated more in animal based biochar comparative to the plant sourced as as heat passed through them [4].

Biochar application may improve the soil fertility status of coarse textured soils, especially soil OC, CEC, available P, exchangeable K, Ca, Mg [5,6] as biochar contains available nutrients [7]. Biochar application resulted in significant change of soil pH with PMD (6.07) given higher significant change which could be attributed to pH of the biochar used, the significant change found in Total N and OM is a reflection of what the biochar contained (Table 3 and 4). The increase in exchangeable cations in biochar-amended soil is a sign that biochar improved soil fertility especially for

Table 1. Treatment description

Treatment code	Description
T1	Control
T2	Charred corn cob at 20t/ha
T3	Charred rice husk at 20t/ha
T4	Charred poultry manure
	20t/ha

## Table 2. Soil status of exchangeablebases and organic carbon

S/N	Soil Parameter S	Value
1	Sand (gkg <sup>-1</sup> )	812.0
2	Silt (gkg- <sup>1</sup> )	64.0
3	Clay ( gkg¹)	124.0
4	Textural class	Loamy sand
5	SoilpH	5.7
2 3 4 5 6 7	Available Phosphorus (mgkg <sup>-1</sup> )	3.10
	Total nitrogen (gkg <sup>-1</sup> )	0.7
8	Organic matter(gkg <sup>-1</sup> )	19.9
	Exchangeablecations	
9	Calcium (cmolkg <sup>-1</sup> )	2.20
10	Magnesium (cmolkg <sup>-1</sup> )	1.60
11	Potassium (cmolkg-1)	0.24
12	Sodium (cmolkg-1)	0.16
13	Cation exchange capacity	5.10
	(CEC) (cmolkg <sup>-1</sup> )	
	Exchangeable acidity	
14	Hydrogen ion (cmolkg <sup>-1</sup> )	0.70
15	Aluminium ion (cmolkg <sup>-1</sup> )	0.30
<u>16</u>	Base Saturation (%)	82.3

Biochar	PH	Total P	Total N	0.C	Total	Total	Total	Total Na
	(H <sub>2</sub> 0)				Ca	Mg	k	
Corn cob	9.7	12.0	5.2	102.7	7.2	4.2	8.0	2.4
Rice husk	5.9	15.2	8.9	181.4	6.9	4.1	9.1	2.1
Poultry manure	9.2	21.0	8.6	95,9	8.9	5.6	12.0	2.8

Table 3. The chemical properties of the biochar used for the incubation experiment

calcium and magnesium. The results obtained after the incubation experiment illustrate that biochar significantly increased CEC and available P (P < 0.05). Rice husk biochar-amended soils have significantly higher CEC than the other biochar amended soils. This might be due to the presence of cation exchange sites on the surface of biochar and its large surface area [8]. Poultry manure showed highest significant (P O.05) effect in Cu (1.61 mgkg-1), Mn (5.26 mgkg-1) and Fe (6.54 mgkg'1) compared to rice husk biochar and corn cob biochar (Table 4). Corn cob amended soil was highest in Zn (4.37 mgkg<sup>1</sup>) The higher values found in the biochar-amended soils might be due to the crystalline and non-crystalline minerals on the biochar surface and inside the biochar structure. These minerals dissolve and release nutrients to soil solution.

Changes in pH, Organic matter (OM), Total N, Exchangeable acidity (Al and H), Available P, Cation exchange capacity (CEC) and Base saturation (BS):

Changes in soil pH during incubation are shown in Fig. la. The data revealed insignificant differences among the biochar treatments of the soils used with respect to incubation time. pH of soil amended with corn cob biochar (CCB) showed a decreasing trend from the 15 days (6.16) of incubation down to 45 days (6.03). The rice husk biochar (RHB) ( and the poultry manure biochar (PMB) showed a slight increase as the incubation days progresses (Fig. la). The. increment was as a result of organic acid upon decomposition which pushes the pH more into the acid side. In addition absorption of H+ by their soeific negative surface areas when organic amendments are added. This was similar to the work done by Hossain and Sarker (2015), who observed a decrease in pH of salt affected soils due to the addition of rice straw applied as organic amendments.

Organic matter was significant (P < 0.05) in both biochar used and in the incubation time (Fig. 1b) The RHB and showed an increasing trend with the days of incubation. The PMD reached its peak at 30 days after incubation, hence a decreasing trend was observed, and CCB was decreasing and after 30 days of incubation an increase was observed (Fig. Ib). The highest amount of soil organic carbon at the beginning of the incubation was indicative of a larger pool of the less resistant fractions that were available to be broken down and recycled, thus resulting in lower contents remaining at the end incubation. Similar results was observes by Follett et al. 2007. From several studies it has been found that the addition of organic residues increases the soil organic carbon level initially and with the course of time organic carbon content decreases in soil up to a certain period [9] and Manivannan et al. [10]. Total nitrogen followed the same trend as in organic matter (Fig. 2a). The result obtained in this study was in line with Duffera et al. [11]. In their research, they observed an increased in the concentrations of nitrogen during the first second weeks and by the second to fourth week after application, nitrogen concentrations dropped. The release of nutrients from organic manure/material and organic fertilizers depends on the types of manure, rates of application and moisture level. Rahman et al. [12] stated that the mineralization of nitrogen is influenced by incubation period, rate of organic materials application, moisture regime and type of soil.

Exchangeable acidity (AI and H) were presented in Fig.s Ic and d. Exchangeable AI and H showed significant effect among the three biochar used in incubation experiment. CCB and PMB showed a continuous increase throughout the the incubation period in exchangeable AI and H respectively. A decreasing trend was observed in exchangeable AI and H from 15 DAI to 30 DAI with soils amended with (PMB and RHB) and (RHB and CCB) respectively.

Application of the three different types of biochar showed a significant increase in available P (Fig. 2b). A continuous increase was observed in soil amended with RHB while PMB started with an increase from 15DAI down to 30 DAI but declines in available P after 30 DAI. CCB showed a decreasing trend in the first two week after an increase in available P with an increase in the duration of incubation could be due to microbially mediated mineralization of soil organic P to form inorganic P (Opala et al., 2012).

The addition of biochar significantly affected (P < 0.05) CEC and base saturation of the acidic soil (Figs. 2c and d). The Cations Exchange Capacity (CEC) and base saturation (BS) increased after amendment of the acidic soil with PMB (5.51 cmolkg<sup>11</sup> and 85.4% respectively). The application of CCB and RHB showed a declining trend from the first two week after which an increased value of CEC and BS were obtained. The observed increase in CEC due to the application of biochar could have resulted from the inherent characteristics of biochar feedstock. Biochar has high surface and, is highly porous, possesses organic materials of variable charge that have the potential to increase soil CEC and base saturation when added to soil [13].

## 3.2 Changes in Exchangeable Bases

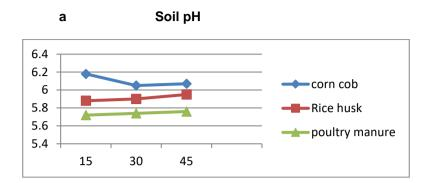
Figure 3a and b showed the changes in exchangeable calcium and magnesium throughout the incubation period with different biochar amendments. The results indicated that the concentration of calcium significantly (P < 0.05) increased in PMB from 2.8 cmolkg-1 at 15 days after incubation (DAI) to 3.0 cmolkg-1 at 30 DAI, afterward a decrease was observed. In soil amended with CCB a decrease was first observed followed by a increase after 30 DAI. RHB maintained the same value of Ex.Ca until after 30 DAI which subsequently showed an increasing trend. On the other hand, the magnesium content on RHB showed a continuous increasing trend in the incubation period. Soil amended with PMB showed an increasing trend from 15 DAI to 30 DAI, which subsequently showed an decrease from 30 DAI to 45 DAI. A decrease Ex Mg was obtained with the application of CCB from 15 DAI to 30 DAI abd an increase from after 30 DAI upto the end of the incubation period. This may be due to the dissolution of calcite and magnesium containing minerals in soil which results from the low soil pH. This calcium and magnesium ions displace the sodium ions from its exchange sites. A similar finding was observed by Prapagar et al. (2012).

Application of biochar showed significant (P < 0.05) differences in exchangeable K content in soil (Fig. 3c). The exchangeable K content showed gradual decreasing trend with time of incubation from 15 DAI to 30 DAI in PMB and RHB application. Subsequently a slight increase were observed after 30 DAI. Soil amended with CCB showed a continuous increase through at the incubation period. Application of biochars prior to incubation showed significant (P < 0.05) differences in exchangeable Na content in the incubated soil. CCB amended soil showed a continuous gradual increase throughout the incubation period (Fig. 3d). The exchangeable Na of both RHB and PMB showed the same trend in the Ex. Na content gradual decreasing trend was noticed with time of incubation in both soil amended in PMB and RHB which after 30 DAI showed a slight increase.

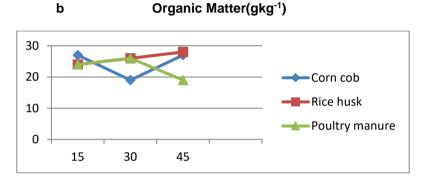
Increase in exchangeable bases in soil at different incubation intervals can be attributed to release of basic cations from biochar. During pyrolysis, biomass acids are converted into biooil and alkalinity is inherited by solid biochar [14]. Most of the Ca, Mg, K, Na, and plant micronutrients in feedstock are partitioned into the biochar ash fraction during pyrolysis. Ash in biochar rapidly releases free bases such as Ca, Mg and K to the soil solution.

Table 4. The soil chemical characteristics on the biochar amended pots	;
· · · · · · · · · · · · · · · · ·	

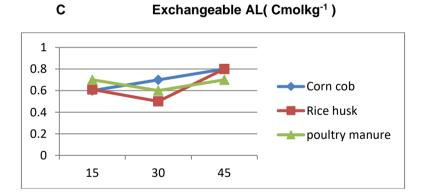
S/N	Biorchar	Poultry	Corn Cob	Rice Husk
	Treatment	Manure		
1	Soil pH	5.73c	6.07a	5.89b
2	AP( mgkg <sup>-1</sup> )	5.11a	3.79c	4.19b
3	TN (gkg <sup>-1)</sup>	1.10b	1.10b	1.24a
4	OM (gkg <sup>-1)</sup>	23.2b	23.4b	26.0a
5	Ca ( cmolkg <sup>-1</sup> )	2.80c	3.00b	3.53a
6	Mg ( cmolkg <sup>-1</sup> )	1.87b	1.73c	2.18a
7	K (cmolkg <sup>-1</sup> )	0.28a	0.21c	0.24b
8	Na ( cmolkg <sup>-1</sup> )	0.16b	0.18a	0.18a
9	H <sup>+</sup> (cmolkg <sup>-1</sup> )	0.30b	0.28c	0.37a
10	Al <sup>3+</sup> ( cmolkg <sup>-1</sup> )	0.67b	0.72	0.65a
11	CEC( cmolkg <sup>-1</sup> )	6.07c	6.10b	7.22a
12	BS %	83.9a	83.7b	83.1c



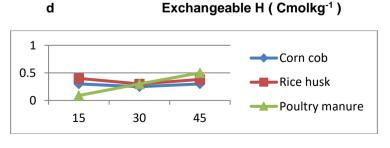
#### **Days of incubation**



### **Days of incubation**

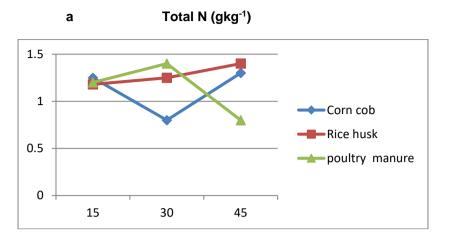


### **Days of incubation**

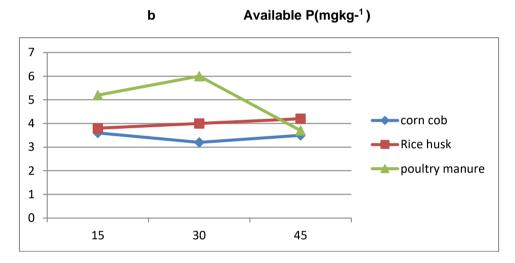


Days of incubation

Fig. 1. Effect of biochar at different incubation time on soil pH,organic matter and exchangeable acidity (AL and H)



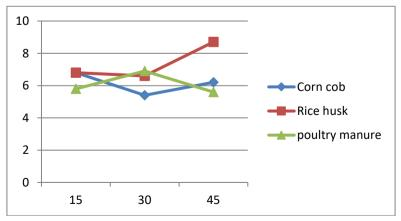
Days of incubation



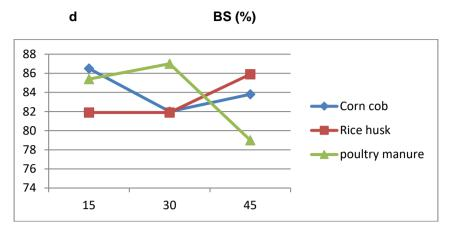
Days of incubation

CEC

С



Days of incubation



Days of incubation

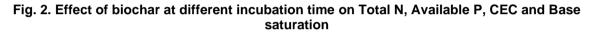
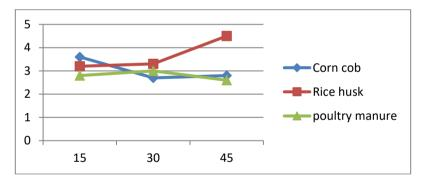


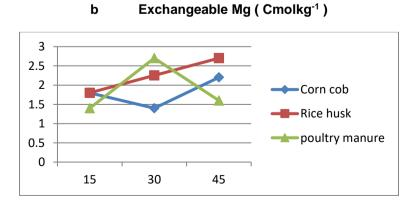
Table 5. The soil micronutrients characteristics of the biochar amended pots
--

Biochar Treatment	Cu	Mn	Fe mgkg⁻¹	Zn
Poultry Manure	1.61a	5.26a	6.54a	3.91
Corn Cob	1.34b	4.28b	5.10c	4.73a
Rice husk	1.03c	4.25c	5.54b	3.73c

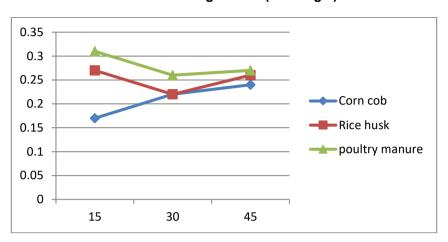


a Exchangeable Ca (Cmolkg<sup>-1</sup>)

## Days of incubation



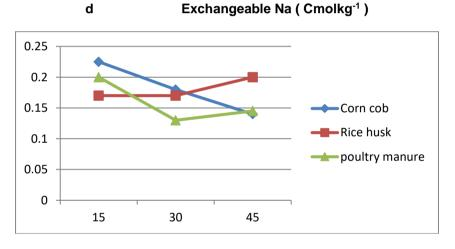
Days of incubation



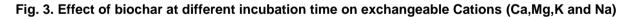
Exchangeable K ( Cmolkg<sup>-1</sup> )

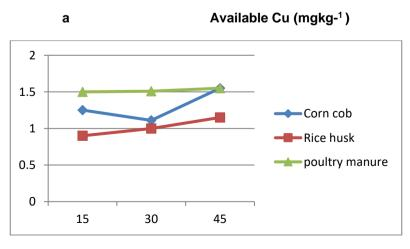
С



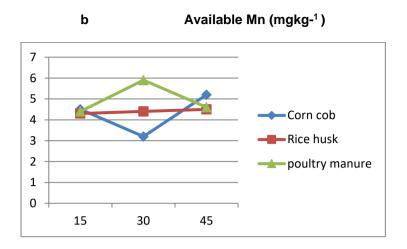


Days of incubation

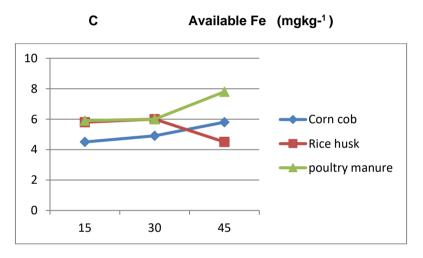




Days of incubation



Days of incubation



**Days of incubation** 

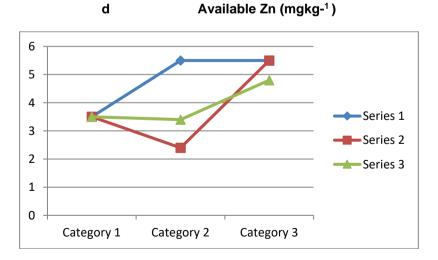




Fig. 4. Effect of biochar at different incubation time on soil available micronutrients ( Cu, Mn, Fe, and Zn)

## 3.3 Changes in Mironutrient (Fe, Mn. Zn and Cu) Content

The results in relation to soil micronutrients (Fe. Mn. Zn and Cu) status due to effect of different biochar on soil after different intervals of incubation is presented in Fig. 4. The DTPA extractable Fe content showed a gradual increasing trend with time of incubation (Fig. 4c). Application of CCB and PMB showed significant at all the intervals of incubation period although there was a slight drop at 30 DAI on PMB. Application of RHB recorded significant increase from 15 DAI (5.68 mgkg-l)to 30 DAI (5.96 mgkg-1) after which there was a decrease. The DTPA extractable Mn content showed gradual increase in RHB and PMB from 15 DAI (4.19 mgkg-1 and 4.740) to 30 DAI (4.09 mgkg-1 and 5.98 mgkg-I)which subsequently drop after 30 DAI. A decreasing trend was noticed on soil amended with CCB with respect to time of incubation from 15 DAI to 30 DAI, after which an increase was observed (Fig. 4b).

Application of biochar showed significant (P < 0.05) differences in DTPA extractable Zn content in soil (Figure 4d). The DTPA extractable Zn content showed gradual decreasing trend with time of incubation from 15 DAI to 30 DAI in CCB and RHB application. Subsequently an increase was also observed in CCB and RHB after 30 DAI. A significant (P < 0.05) increase was observed in DTPA extractable Zn content on soil amended with PMB from 15 DAI to 30 DAI but a subsequent decrease was noticed at 45 DAI (Figure 4d). Application of biochars prior to incubation showed significant (P < 0.05) differences in DTPA extractable Cu content in soil. RHB and PMB amended soil showed a continuous gradual increase throughout the incubation period (Fig. 4a). The DTPA extractable Cu content gradual decreasing trend was noticed with time of incubation in soil amended with CCB which after 30 DAI showed an increasing trend.

The variation in micronutrients content in soil with the application of different biochars can be attributed to their physical and chemical properties. Biochars by virtue of its high surface area, high metal affinity, higher nutrient retention capacity, presence of acidic and basic functional groups and ability to alkalize soil might result in precipitation of micronutrients in soil at early intervals of incubation up to 30 DAI. Such of these mechanisms of metal precipitation due to biochar application were also reported by Park et al. (2011). Although, there was an increase in micronutrients content over a period of incubation, due to mineralization of biochar increased the soluble organic carbon; thereby resulting in the mobilization of micronutrients. Micronutrient is strongly chelated by organic carbon and is less subjected to adsorption process. Beesley and Marmiroli [15] also reported dependence of micronutrient content on soluble C and pH.

## 4. CONCLUSIONS

Application of biochar resulted in positive effect on soil chemical properties. In highly acidic soils it may serve as a soil amendment by increasing the soil pH, P availability, exchangeable cations, CEC and OM and reducing exchangeable acidity in a sustainable manner. This study was done to evaluate the effect of different biochars on the amendment of the chemical properties of acidic soil. The study was conducted during the rainy season in 2022 in Imo State University Teaching and Research Farm using loamy sand with acidic pH (5.7). The soil was all collected from the same teaching and research farm. Soil was filled in separate plastic bucket with a lid (2 kg capacity) and treatments imposed as per the treatments details; TI:Corn cob charred for 60 minutes at 20 t ha'1, T2: Rice husk charred for 60 minutes at 20 t ha'1 and T3:Poultry manure charred for 60 minutes at 20 t ha'1. The treatments were replicated thrice and then repeated for different days of incubation (15, 30 and 45 days respectively). The experiment was laid out in a completely randomized design (CRD). The results revealed that, application of different biochar increased the pH and other soil chemical properties evaluated with slight increase only in exchangeable K and Na and a decrease in exchangeable acidity (AI and H) of soil. From all biochar treatments, a good number of the soil chemical properties evaluated were significantly higher from plastic bucket treated with RHB at 20 t ha-1 followed by CCB at 20 t ha'1 and next was from PMB applied at 20t ha'<sup>1</sup> After 45 days greenhouse incubation of different types of biochar the results revealed that during the incubation experiment changes were noticed, some nutrient elements showed a continuous increase with incubation time (exchangeable AI and H in Corn cob and Poultry manure biochar respectively) while some reached its maximum at the mid incubation time(CEC, BS, TN, AvP and OM in Poultry manure biochar). In some cases a decline was observed up to the mid incubation period increase after which an was observed(Exchngeable Ca and Mg in Corn cob

biochar and Exchangeable K and Na in Rice husk biochar). Therefore this is particular importance as it indicates the value of biochar as alternative amendments to ameliorate acid soil management for acidic soils especially where farmers cannot afford liming or organic manure required.

## **COMPETING INTERESTS**

Author has declared that no competing interests exist.

## REFERENCES

- Bolster CH, Abit SM. Biochar pyrolyzed at two temperatures affects Escherichia coli transport through a sandy soil. Journal of Environmental Quality. 2012;41(1):124-133.
- Laird, David A. The Charcoal Vision: A 2. Win-Win-Win Scenario for Bioenergy, Simultaneously Producina Permanently Sequestering Carbon, while Improving Soil and Agron sci journals Water Quality. /100/1/178; 2008.
- Graber ER, Tsechansky L, Gerstl Z, Lew B. High surface area biochar negatively impacts herbicide efficacy. Plant and Soil J. 2011;353 (1-2):95-106.
- 4. Yuan J, Xu R, Zhang H. The forms of alkalis in the biochar produced from crop residues at different temperatures. Bioresource Technology J; 2011;102:3488-3497.
- Chan KY, Van Zwieten L, Meszaros I, Downie A, Joseph S. Agronomic values of greenwaste biochar as a soil amendment. Australian Journal of Soil Research. 2007;45:629-634.
- Sukartono Utomo WH, Kusauma Z, Nugroho WH. Soil fertility status, nutrient uptake and maize (Zea mays L.) yield following biochar and cattle manure application on sandy soils of Lombok, Indonesia. Journal of Tropical Agriculture, 2011;49(1-2), 47-52.
- Lehmann J, Czimczik C, Laird C, Sohi S. Stability of biochar in soil. In: Lehmann J, Josep S., editors. Biochar for Environmental Management: Science Technology London, UK: Earthscan; Biochar for Environmental Management: Science and Technology & author- J. Lehmann& author; 2009.

- Adekiya AO, Agbede TM, Olayanju A, Ejue WS, Adekanye TA, Adenusi TT, Ayeni JF. Effect of biochar on soil properties, soil loss, and cocoyam yield on a tropical sandy loam Alfisol. The Scientific World Journal, 2020:1-9.
- Gulser C, Demir Z, Serkan C. Changes in some soil properties at different incubation periods after Tobacco Waste Application. Journal of Environmental Biology. 2010;31,671-674.
- Manivannan S, Balamurugan M, Parthasarathi K, Gunasekaran G, Ranganathan LS. Effect of Vermi- compost on Soil Fertility and Crop Productivity-Beans (Phaseolus vulgaris). Journal of Environmental Biology. 2009;30:275-281.
- 11. Duffera M, Robarge WP, Mikkelsen RL. Estimating the availability of nutrients from processed swine lagoon solids through incubation studies. Bioresource Technology J. 1999;70,261-268.
- Rahman MH, Islam MR, Jahiruddin M, Puteh AB, Mondal MMA. Influence of organic matter on nitrogen mineralization pattern in soils under different Moisture Regimes. International Journal of Agriculture and Biology, 15, 55-61 Geoderma J,vol. 2013;200-201:90-98.
- 13. Glaser B, Lehmann J, Zech W. Ameliorating physical and chemical properties of highly weathered soils in the tropics with charcoal-A Review. Biol. Fertil. Soils. 2002;35:219-230.
- Laird DA, Fleming P, Davis DD, Horton R, Wang B, Karlen D. Impact of biochar amendments on the quality of typical Midwestern agricultural soil. Geoderma J. 2010;158:443 – 449
- 15. Beesley L, Moreno-Jimenez E, Gomez-Eyles JL, Harris E, Robinson B, Sizmur T. A review of biochars' potential role in the remediation, revegetation and restoration of contaminated soils. Environmental Pollution. Intech open J. 2011;159:3269-3282.
- Arunkumar BR, Srinivasa N, Prakash SS, Krishna Murthy R, Yogananda SB. Soil chemical properties and micronutrient (Zn & B) content in Maize crop at different stage as influenced by gypsum and borax application under different nutrient management practice J pharmacognosy phytochemi. 2017;6(5):1689-1694.
- 17. Asai H, Samson BK, Stephan M., Songyikhangsuthor K, Homma , Kiyono Y, Inoue Y, Shiraiwa, T, Horie T. Biochar

amendment techniques for upland rice production in Northern Laos 1. Soil physical properties, leaf SPAD and grain yield. Field Crop Research. 2009;111:81-84.

- Atkinso CJ, Fitzgerald D, Hipps NA. Potential mechanisms for achieving agricultural benefits from biochar application to temperate soils": a review. Plant and Soil. 2010;337:1-18.
- 19. Benjamin JG, Nielsen DC, Vigil MF. Quantifying effects of soil conditions on plant growth and crop production. Geoderma Journal 2003;116(1-2):137-148.
- 20. Bezerra J, Turnhout E, Vasquez IM, Rimite, Arts B, Kuyper TW. Thepromises of the Amazonian soil: Shifts in discourses of Torra Preta and biochar, J. Environ. Policy Plan. 2016;46:1-13
- 21. Bracho R, Natali S, Pegoraro E, Crummer Schadel C, Celis G, KG. Hale. L, Wu L. Y, Yi HQ, Tiedje JM, Konstantinidis KT, Luo YQ. Zho JZ, Schuur EAG.: Temperature sensitivity of organic matter decomposition of peimafrost-region soils during laboratory incubations. Soil Biol. Biochem, Soil Biochar J. 2016;97:1-14.
- 22. Castaldi S, Riondino M, Baronti S, Esposito F, Marzaioli R, et al. Impact of biochar application to a Mediterranean wheat crop on soil microbial activity and greenhouse gas fluxes". Chemosphere Journal. 2011;85(9):1464-1471.
- 23. Chan KY, Xu Z. Biochar: nutrient properties and their enhancement. Chapters. In: Lehmann, J. & Joseph, S. (Eds.), Biochar for Environmental Management - Science and Technology, Earthscan, London: 2009:67-84.
- 24. Chan KY, Zwieten LV, Meszaros IA, Downie C, Joseph S. Using poultry litter biochar as soil amendments. Aust. J Soil Res. 2008;46:437-444
- Cross A, Sohi S. The priming potential of biochar products in relation to labile carbon contents and soil organic matter status. Soil Biol. Biochem. Science Direct. J. 2011;43:2127-2134.
- Dai Z, Zhang X, Tang C, Muhammad N, Wu J, Brookes PC, Xu J. Potential role of biochars in decreasing soil acidification-A critical review. J Science of the Total Environment; 2017.

- 27. Gupta SC, Larson WE. Estimating soil water retention characteristics from particle size, distribution, organic matter percent, and bulk density. Water resources research J. 1979;15(6):1633-1635.
- Manivannan S, Balamurugan M, Parthasarathi,K, Gunasekaran G, Ranganathan LS. Effect of Vermi- compost on Soil Fertility and Crop Productivity-Beans (Phaseolus vulgaris). Journal of Environmental Biology, 2009;30:275-281.
- 29. Haile-Mariam S, Collins HP, Wright S, Paul EA. Fractionation and long-term laboratory incubation to measure soil organic matter Dynamics. Soil Science Society of America Journal, 2008;72(2):370. DOI: 10.2136/sssai2007.0126.
- Hans-Peter Schmidt. The use of biochar as building material the biochar Journal; 2014.Harvey O., Kuo L-J, Zimmerman AR, Louchouarn P, Amonette JE, Herbert BE. An index-based approach to assessing recalcitrance and soil carbon sequestration potential of engineered black carbons (biochars) Environmental Science & Technology J. 2012;46(3):1415-1421. DOI: 10.1021/es2040398,
- Joseph SD, Camps-Arbestain M, Lin Y, et al. An investigation into the reactions of biochar in soil. Soil Research J. 2010;48(7):501-515.
- Guant J, Cowie, A. Biochar, greenhouse gas accounting and emissions trading. Chapter 18. In: Lehmann, J. & Joseph, S. (Eds.), Biochar for Environmental Management - Science and Technology, Earthscan, London: 2009;317-340.
- 33. Karhu K, Mattila T, Bergstrom I, Regina K. Biochar addition to agricultural soil increased CH4 uptake and water holding capacity -Results from a short-term pilot field study. Agricultural, Ecosystems and Environment J. 2011;40:309-313
- 34. Karhu K, Mattila T, Bergstrom I, Regina K. Biochar addition to agricultural soil increased CH4 uptake and water holding capacity -Results from a short-term pilot field study. Agricultural, Ecosystems and Environment J., 2011;140:309-313.
- Kelly RH, Parton WJ, Crocker GJ, Graced PR, Klir J, Korschens M, Poulton PR, Richter DD. Simulating Trends in Soil Organic Carbon in Long-term Experiments Using the Century Model. Geoderma J. 1997;81(1-2):75-90.

- Kimetu J. M., Lehmann J. "Stability and stabilisation of biochar and green manure in soil with different organic carbon contents". Australian Journal of Soil Research. 2010;48(6-7):577-585. Doi: 10.1071/srl0036.
- Laird DA, Fleming P, Wang B, Horton R, Karlen D. Biochar impact on nutrient leaching from a mid-western agricultural soil. Geoderma J. 2010158:436-442. 13
- Liang B, Lehmann J, Solomon D, Kinyargi J, Grossman J, O'Neill B, Skemistad J, Thies J, Luizao F, Peterson, J. & Noves E, Black carbon increases cation exchange capacity in soil. Soil Science Society of America Journal. 2006;70:1719-1730.
- 39. Lehmann J, Silva JP, Steiner C, Nehls T, Zech W, et al. Nutrient availability and leaching in an archaeological anthrosol and a ferralsol of the Central Amazon basin: Fertilizer, manure and charcoal amendments.Plant Soil J 2003;249:343-357.
- Lehmann J; Rilling M.C, Thies J, Masiello C.A, Hockaday W.C; Crowley D. Biochar effects on soil biota -A review. Soil Biol. Biochem. Science direct. 2011;43:1812-1836.
- Macdonald L, Farrell M; Van Zwieten L; Krull E. "Plant growth responses to biochar addition: An Australian soils perspective. Biol. Fertil. Soils -1045 .Springer J. 2014;50:1035
- 42. Mensah AK, Frimpong KA. Biochar and/or compost applications improve soil properties, growth, and yield of maize grown in acidic rainforest and coastal savannah soils in Ghana. International Journal of Agronomy. 2018:1-8.
- 43. Mukome, EN, D, et al. The effects of walnut shell and wood feedstock blochar amendments on greenhouse gas emission from a fertile soil. In; 2013.
- 44. Rondon M.A, Lehmann J, Ramirez J & Hurtado M, Biological nitrogen fixation by common beans (*Phaseolus vulgaris* L.) increases with biochar additions. Biology and Fertility of Soil J, 2007;43:699-708.
- 45. Sizmur T. A review of biochars' potential role in the remediation, revegetation and

restoration of contaminated soils". Environ. Pollut. Science direct J. 2011;159:3269-3282.

- 46. Steiner C, Glaser B, Teixer W., Lehmann J, Blum WEH, Zech W. Nitrogen retention and plant uptake on a highly weathered central Amazonian Ferralsol amended with compost and charcoal. Journal of Plant Nutrition and Soil Science. 2008;171:893-899.
- Van Zwieten L, Sigh B, Joseph S, Kimber S, Cowie A, Chan KY. Biochar and emissions of non-CO2 greenhouse gases from soil. In: Lehmann, J. & Joseph, S. (Eds.), "Biochar for Environmental Management" -Science and Technology, Earthscan J. London: 2009;227-247.
- Van Zwieten L, Kimber S, Morris S, Chan KY, Downie A, Rust, J, Joseph S, Cowie A. Effects of biochar from slow pyrolysis of papermill waste on agronomic performance and soil fertility. Plant and Soil, 2010;327:235 - 246.
- 49. Victoria Chioma AS, Chinyere CN, Callistus NU. Characterization and classification of soil along Toposequence of false Beded parent material in Okigwe, Imo state, Southeastern Nigeria. World Scientific News. 2023;177:1-22..
- 50. Victoria Chioma AS, Callistus NU, Chinedu CO. Heavy metal concentration in fields used as urban waste dumpsites in Imo State, Southeastern, Nigeria. World News of Natural Sciences. 2023;48:46-59.
- 51. Zhang A, Bian R, Pan G. Cui L, Hussain Q, et al. Effects of biochar amendment on soil quality, crop yield and greenhouse gas emission in a Chinese rice paddy: A field study of 2 consecutive rice growing cycles. Field Crops Research J. 2012;127:153-160.
- 52. Zhang Q; Du Z; Lou Y; He X. A one-year short-term biochar application improved carbon accumulation in large macro aggregate fractions". Catena Science direct J. 2015;127:26-31. Available:https://www.frontiersin.org/article s/10.3389/fenvs.2023.1222909/full Available:https://www.tandfonline.com/doi/f ull/10.1080/00103624.2023.2227240

© 2024 Ayozie-Samuel; This is an Open Access article distributed under the terms of the Creative Commons Attribution License (http://creativecommons.org/licenses/by/4.0), which permits unrestricted use, distribution, and reproduction in any medium, provided the original work is properly cited.

Peer-review history: The peer review history for this paper can be accessed here: https://www.sdiarticle5.com/review-history/111409